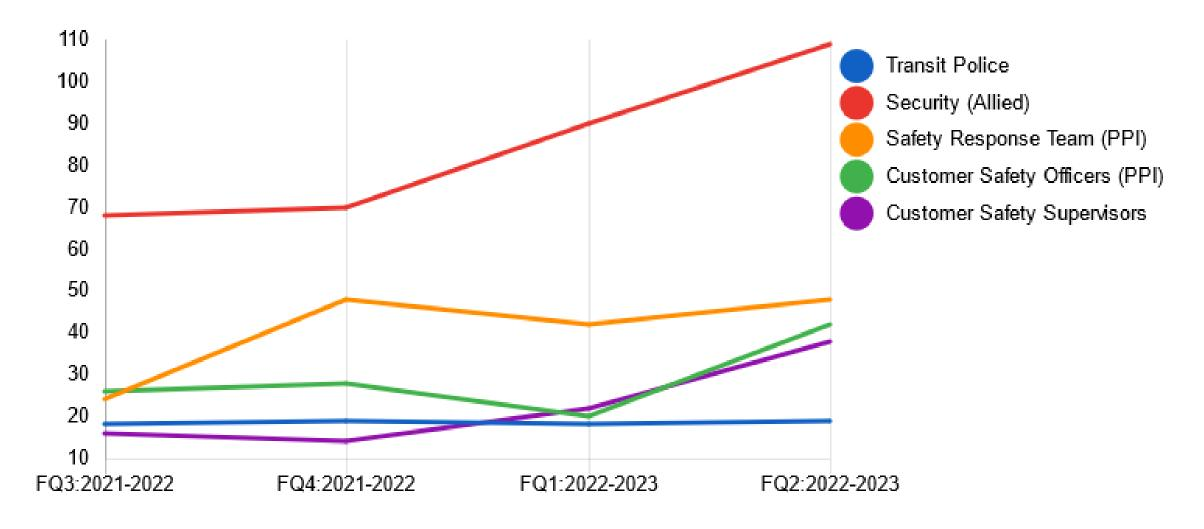
## Safety & Security Department Staffing Update

February 2023

## SSE Staffing by Quarter



## **SSE Staffing by the Numbers**

DASHBOARD



This Dashboard displays the **current staffing numbers** and **budgeted totals** by work group in the Safety, Security, and Emergency Management Department.

**26**8

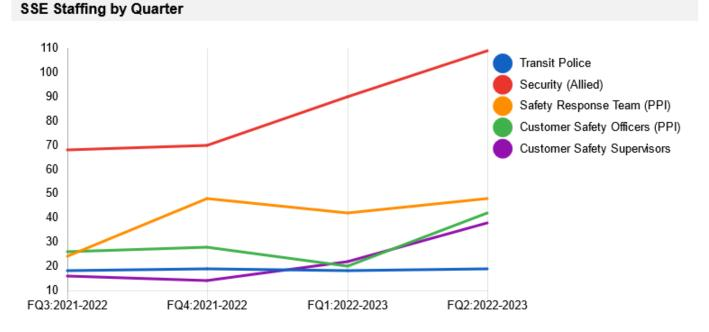
**Current Total SSE Staff** 

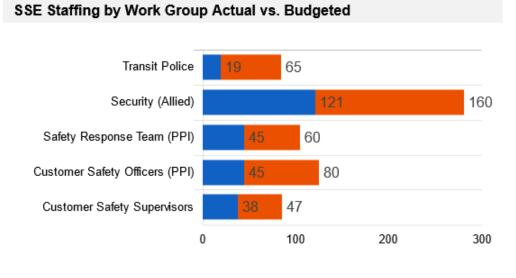
412

**Budgeted Staff July 2023** 

## % Complete Remaining Percent

Actual vs. Budgeted Staffing





Current Total

BDG July 2023